SOLUTION[™]



Gemini System

The complete flexibility of the Solution[™] Series Gemini System (GS1/GS2) will handle a multitude of functions in a laboratory environment with electrical, data and fixtures available in one place. From science and technology to education, there is a configuration to meet your requirements. The Gemini System utilizes quick connect fittings for easy installation and is available in a vast array of sizes and configurations.

so adaptable.

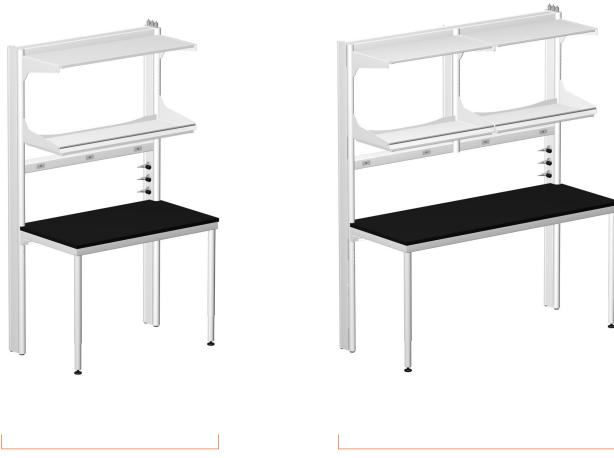
- Wall and island configurations are easily interchangeable for new or renovation projects
- Can be used in conjunction with mobile or floor mounted casework
- Solid welded construction
- Stationary models include a fine-adjust leveling foot
- Static load capacity of 1000 lbs. (on stationary models)

- Overall height is 84"
- Adjustable leg height from 29-36"
- Available in 48, 60 and 72" widths
- Cabinets ordered separately
- Counter top options
- Shelving adjustable in 1" increments
- Electrical raceways
- Up to three plumbing services



Air Master Systems Corp.

Gemini System GS1 single-sided

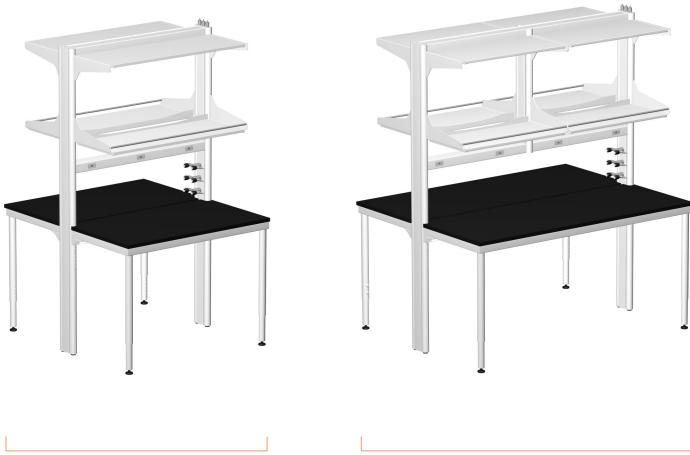


60" and 72" widths (with intermediate support)

48" wide

Air Master Systems Corp.

Gemini System GS2 double-sided

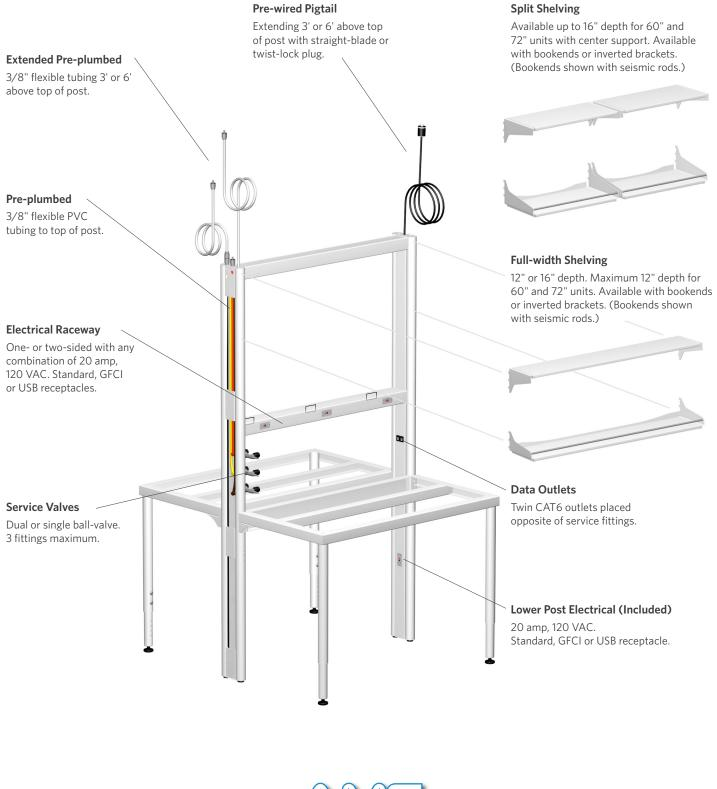


60" and 72" widths (with intermediate support)

48" wide

Air Master Systems Corp.

Gemini System Features





Air Master Systems Corp.